


## Chroma-Q<sup>®</sup> Color Force || Plus<sup>™</sup>









Premium LED Cyc, Wash & Effects Lighting Simply Amazing!

### Chroma-Q<sup>®</sup> Color Force II Plus<sup>™</sup>

# Premium LED Cyc, Wash & Effects Lighting Simply Amazing!

Once again, Chroma-Q impresses with Color Force II Plus, the updated version of the renowned Color Force II™ professional luminaire.

The Color Force II Plus boasts enhanced brightness and a richer palette, while maintaining the same form factor and character as the market-leading original. The innovative optical system with individually controlled pixels provides smooth, beautiful and even coverage for any cyc or surface with no unsightly colour shadowing.

Designed for a variety of applications where powerful and precise lighting is essential, including cyc, flood and wall washing up to 12m.

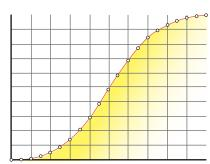
Available in 1.8m / 6 ft, 1.2m / 4 ft, and 0.3m / 1 ft versions.

#### Key Features:

- Featuring Chroma-Q's proven award-winning technology
- Fully useable along side original Color Force II
- Over 4500 / 18,000 / 27,000 hot lumens respectively
- Extremely smooth, uniform output
- Unmatched cyc evenness
- Homogenised RGBA colour mixing
- Rich saturated colours and smooth pastel colours
- Pixel control to 76mm / 3 in increments
- High CRI of 92
- Theatrical grade dimming
- Rugged extruded aluminium body
- Built-in power supply
- Chroma-Q ColorSure<sup>™</sup> calibration means superior fixture-to-fixture consistency
- Works great in theatre, TV, concert touring, exhibitions, or corporate events
- Optional internal LumenRadio
- Touchscreen user interface



Even wash



Theatrical grade dimming



## Homogenised Output — Superior Colour Blend & No Unsightly Colour-Mixing Shadows

Using the very latest fully homogenised optics found in the award winning Chroma-Q product range, the Color Force II Plus fixtures' output is a single, clean and pure beam of light, delivering a superior colour blend with no unsightly colour-mixing shadows.

The homogenised optics and improved Chroma-Q technology provide even brighter, richer, higher quality saturates and pastels, and a purer white - all from a single source.

#### Theatrical Grade Dimming

Theatrical grade dimming emulates the extremely smooth dimming curve of tungsten fixtures.



© Katja Tauberman



@ Ros Kavanagh



© Phoenix Dance Theatre - SB Lite



#### Colour Consistency

Proprietary calibration technologies ensure each Color Force II Plus leaves the factory colour matched, delivering completely consistent colours unit to unit even side by side.

#### **Even More Creative Control**

The new models also provide more creative control, with twice as many light engines accommodated within the same fixture lengths — providing independently controllable cells every 3 inches.

#### "Simply Amazing"

When you are ready for new fixtures the choice remains simple.

Schedule a demo of the Color Force II Plus today and continue to be amazed.



C Anna Barclay



© Lindsay Cave @ loosplat

#### **Technical Specification**

#### Color Force II 12 Plus™

Co	lor	Force I	II 48	Plus	TM
$\mathbf{O}$	IOI			1 IUC	,

#### Color Force II 72 Plus™

NUMBER OF LIGHT ENGINES	4			
LUMEN OUTPUT (MAX.)	4,500			
POWER CONSUMPTION (MAX.)	133W			
NET DIMENSIONS (LxHxD)	335mm x 190mm x 218mm 13.2" x 7.5" x 8.6"			
NET WEIGHT	5KG/11.2lb			
CONNECTIONS	Power	Neutrik powerCON TRUE 1		
	Data	Neutrik XLR 5 - pin		
WIRELESS DMX	Optional LumenRadio CRMX			
IP RATING	IP20			
CCT	1,000k	1,000k - 10,000k		
CRI	Up to 92			
Patente Pendina				

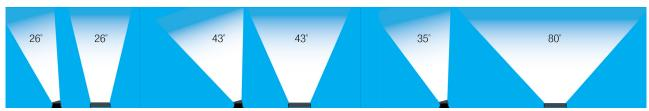
NUMBER OF LIGHT ENGINES	16			
LUMEN OUTPUT (MAX.)	18,000			
POWER CONSUMPTION (MAX.)	533W			
NET DIMENSIONS (LxHxD)	,	1,181mm x 165mm x 191mm 46.5" x 6.5" x 7.5"		
NET WEIGHT	18KG/40lb			
CONNECTIONS	Power	Neutrik powerCON TRUE 1		
	Data	Neutrik XLR 5 - pin		
WIRELESS DMX	Optional	Optional LumenRadio CRMX		
IP RATING	IP20			
CCT	1,000k	1,000k - 10,000k		
CRI	Up to 92	)		

NUMBER OF LIGHT ENGINES	24		
LUMEN OUTPUT (MAX.)	27,000		
POWER CONSUMPTION (MAX.)	800W		
NET DIMENSIONS (LxHxD)	1,759mm x 165mm x 191mm 69.25" x 6.5" x 7.5"		
NET WEIGHT	24kg / 53lb		
CONNECTIONS	Power	Neutrik powerCON TRUE 1	
	Data	Neutrik XLR 5 - pin	
WIRELESS DMX	Optional LumenRadio CRMX		
IP RATING	IP20		
CCT	1,000K - 10,000K		
CRI	Up to 92		

Patents Pending

#### **Optics**

All models can be supplied with a full range of accessories, including Border and Cyc optics, giving the following approximate beam angles:



STANDARD 22° X 22° (approx)

BORDER OPTIC 43° X 43° (approx)

CYC OPTIC 80° X 35° (approx)



Touch Display Panel For Easy Navigation



Power And Data Through Connections



Tool-Less Tilt Adjustment Allowing Side-By-Side Fixture Placement

To arrange your personal demonstration or for more information, contact us at:

**sales@chroma-q.com**or visit **www.chroma-q.com/color-force-ii-plus** 

